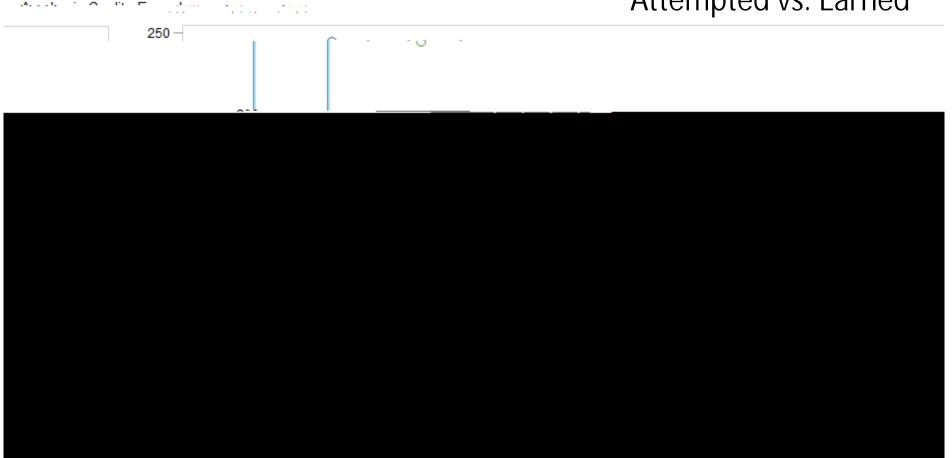
- 4,750 program participants
- 53 Institutions

### Enrollment by Current Class Level and Gender

### Race and Ethnicity Distribution by Gender

### Total Ant4T 74 T 74 T2r.tot4T gt

#### Academic Credits Attempted vs. Earned




#### Remedial Credits Attempted vs. Earned

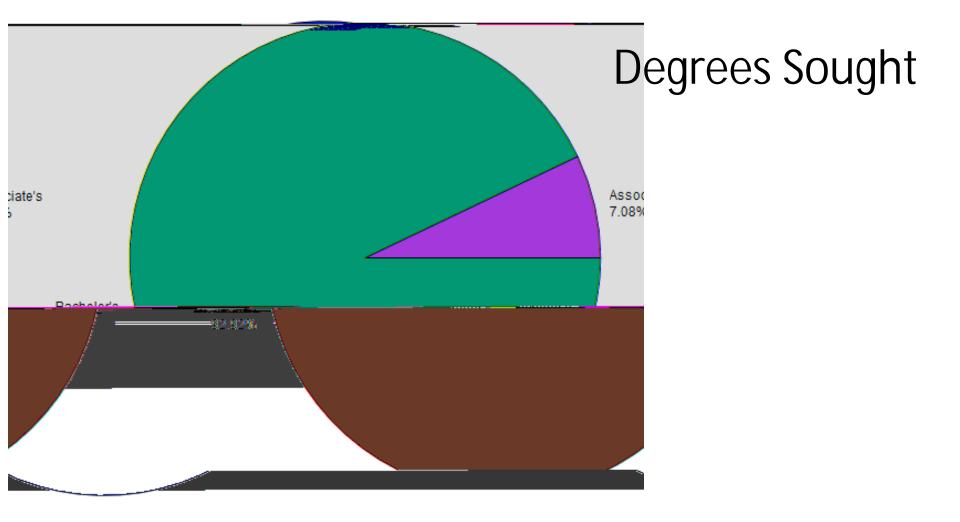
#### Remedial Hours Completed




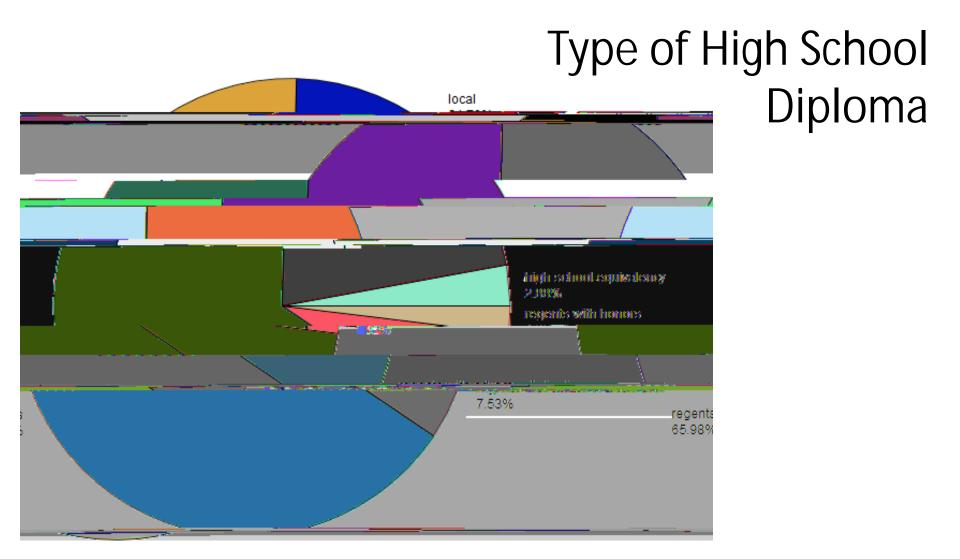
- 1,355 Summer Program Participants
- 53 Institutions



### Participants by Gender







#### Race and Ethnicity Distribution by Gender

#### Tutoring Hours by Subject 46,253 Total Tutoring Hours

### SAT Scores

as compared to each Institution's reported 25<sup>th</sup> and 75<sup>th</sup> percentiles

#### Summer Course Credits Attempted vs. Earned

# 2015-16 HEOP Freshman Summer Program Summer Remedial Hours

