



IN THIS PRESENTATION

- NYSED Values Guiding Accountability Restart
- Stakeholder Engagement
- Accountability Restart Timeline
- Accountability Restart Plan for the 20-223 School Year (SY) using 202-22 SYResults
 - Identification Criteria for Accountability Determinations
 - Accountability Indicators
 - Status Removal Criteria
- Support for Identified Schools and Districts
- Additional Resources
- Next Steps








NYSED Values


Guiding Accountability Restart



Stakeholder Engagement







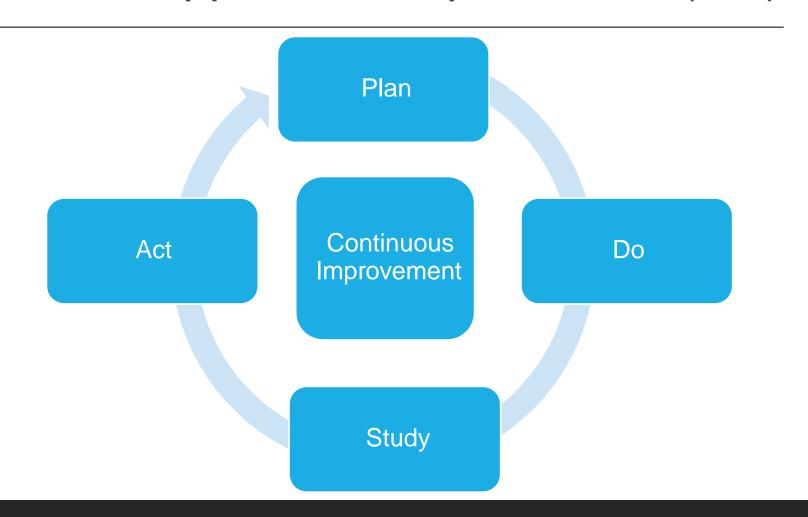
Accountability Statuses

Schools are identified for:

- Comprehensive Support & Improvement (CSI)
 - Bottom 5% of low performing schools
 - Schools whose All Studentsydar graduation rate is less than 67% dar and 6year graduation rate not 67% or more)
- Additional Targeted Support & Improvement (ATSI)
 - Schools identified as TSI in the 20109 school year
 - These schools were in Priority or Focus status prior to becoming TSI, therefore had a history of low performance
 - TSI schools identified in the 20-29 school year and the subgroup meet the CSI criteria on the Scenario Table based on-2023Y results
- Targeted Support & Improvement (TSI)
 - Schools with low performing subgroups that met the scenarios for two years
 - Schools identified for Potential TSI (PTSI) based upon 120st bool year results that meet a scenario based upon 2021school year results Schu



Local Support and Improvement (LSI)



Plan Amendments: Identification Methodology

Identification Method for 2022–23 School Year Determinations:

Elementary/MiddleLevel CSI/TSI Scenario Table					
Scenarios	Current Status	Weighted	Core	ELP	Chronic Absente.9 (d)]T

Support Model	Identification Method
Comprehensive Support and Improvement (CSI)	 Beginning with the lowest numbered scenario, the Department will identify at least 5% of Title I schools for CSI. Elementary/middle schools are preliminarily identified for CSI if the All Students group meets the applied scenarios in the Elementary/Middle School CSI Identification Scenario Table. High schools are preliminarily identified for CSI if the All Students group meets the applied scenarios in the High School CSI Identification Scenario Table.
Targeted Supported and Improvement (TSI)	 For purposes of identifications based on 2021 SY results, the "past two years" means results from the 2018 and 20212 school years. All the scenarios, except the highest scenario used to preliminarily identify schools for CSI are used to preliminarily identify schools for TSI. If an accountability subgroup that was identified as Potential TSI during the 2021 22 SY meets one of the scenarios based on 2022 SY results, then the subgroup (and the school) is preliminarily identified for TSI.

Plan Amendments: Identification Methodology

IDENTIFICATION METHOD FOR 22032 2SCHOOL YEAR DETERMINATIONS

Plan Amendments: Identification Methodology


IDENTIFICATION METHOD FOR 2022



Support Model	Identification Method
Recognition School	No Recognition School determinations will be made using 2002 SY results.
Local Support and Improvement (LSI)	tA school that is not identified for CSI, ATSI, or TSI is identified for LSI for 2022–23 SY.
LSI: Potential TSI (LSI: PTSI)	If a subgroup (other than the All Students group) was in Good Standing status during the 202422 SY meets one of the scenarios used for identification of subgroup for TSI based on 2022 SY results, then the subgroup is identified as Local Support Improvement: Potential TSI.
LSI: Potential Target District (LSI:PTD)	 Two Ways for Identification: If the district's subgroup meets the Scenario criteria used to identify schools based on 20222 SY results for that subgroup. If a district has a school with a subgroup identified for "Local Support and Improvement: Potential TSI."

Plan Amendments: Identification Methodology

IDENTIFICATION METHOD FOR 22032 2SCHOOL YEAR DETERMINATIONS



Schools Previously Identified for CSI

Schools Identified for CSI in Fall 2022

For schools previously identified for CSI that are not identified using CSI identified criteria based on 2021-22 SY data may exit by meeting either of the following:

• Wei (t)6.3following:

Plan Amendments: CSI Exit Criteria for the 2022–23 SY

Plan Amendments: TSI, ATSI, and Target District Exit Criteria for the 20223 SY



School and District Supports

SUPPORT OPPORTUNITIES

- 1. Ongoing Field Support
- 2. Network Convenings
- 3. Professional Learning
- 4. Coaching

http://www.nysed.gov/accountability/schoolsupport

FUNDING

- School Improvement Grant (SIG) Basic allocation increased to \$225,000 per school identified for CSI
- SIG Coaching for Excellence
- Non-Receivership Schools Identified for CSI will receive up to \$100,000 for instructional coach

http://www.nysed.gov/accountability/sigfunding





QUESTIONS?



EMAIL : <u>ACCOUNTINFO@NYSED</u>.GOV

Thank you!